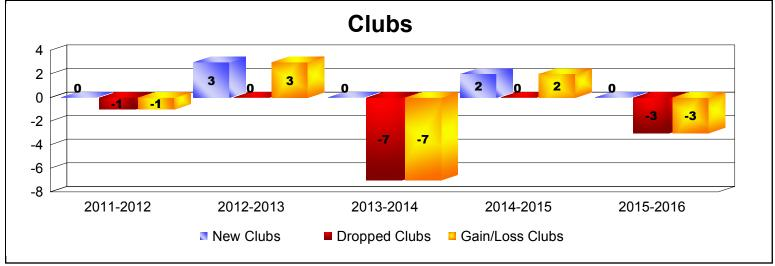
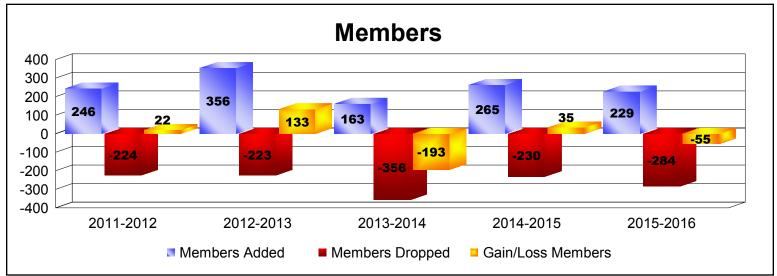
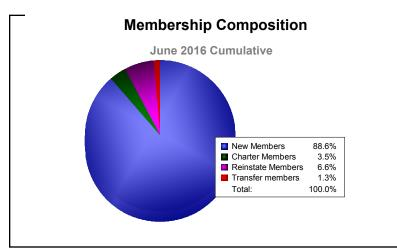
District LB 3

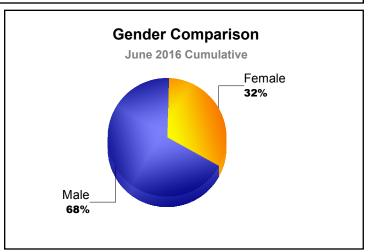
As of June 2016 Cumulative

Year	New Clubs	Dropped Clubs	Gain/ Loss Clubs	New Members	Charter Members	Reinstate Members	Transfer Members	Total Member Added	Total Members Dropped	Gain/ Loss Members
2011-2012	0	-1	-1	217	0	15	14	246	-224	22
2012-2013	3	0	3	251	76	26	3	356	-223	133
2013-2014	0	-7	-7	135	2	21	5	163	-356	-193
2014-2015	2	0	2	175	73	10	7	265	-230	35
2015-2016	0	-3	-3	203	8	15	3	229	-284	-55
Average	1	-2	-1	196	32	17	6	252	-263	-12









MBR0065 Page 1 of 1 9/15/2016 10:42:04AM